On the Map: Community Snapshots Family Homelessness in Your Community Woodhaven **Queens Community District 9**

Homelessness and Poverty

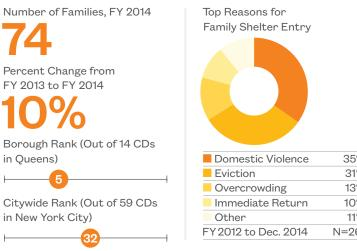
Families Entering Shelter

Percent Change from

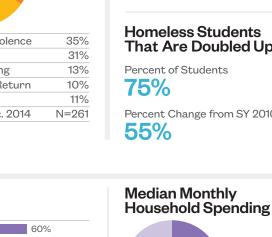
FY 2013 to FY 2014

in Oueens)

in New York City)



Stability Indicators



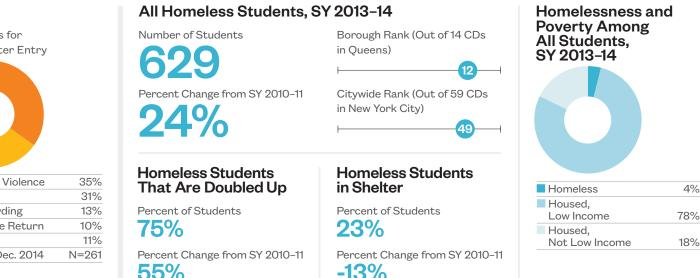


			,6
	CD	Queens	NYC
Unemployment	8%	8%	8%
Adults with Less than a			
High School Degree	19 %	20%	20%
People Living Below 150% of			
Federal Poverty Level	28 %	26%	32%
Food Insecure	13%	14%	17%
Median Household Income	\$61,275	\$57,241	\$52,996
Severely Rent Burdened	32%	32%	29%
Overcrowded	11%	13%	11%

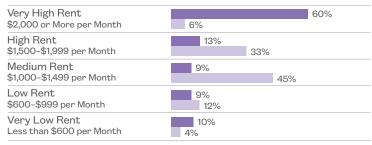
Note: Some percentages do not add up to 100% due to rounding. For detailed Sources & Data Notes please go to "On the Map: Community Snapshots, Family Homelessness in Your Community" in the Publications section of our website at www.icphusa.org and download Sources & Data Notes.







Affordability (Spent 50% or More on Rent) Rental Units Needed (
) vs. Rental Units Available (
)



www.ICPHusa.org

ICPH Institute for Children, Poverty & Homelessness

ICPH is an independent, New York City-based public policy organization that works on the issues of poverty and family homelessness. Visit our website or email info@ICPHusa.org.