On the Map: Community Snapshots Family Homelessness in Your Community

Fresh Meadows/Briarwood

Queens Community District 8



Homelessness and Poverty

Families Entering Shelter Number of Families, FY 2014

29

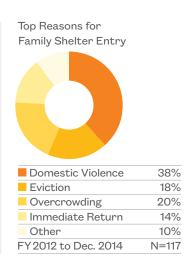
Percent Change from FY 2013 to FY 2014

-8%

Borough Rank (Out of 14 CDs in Queens)



46



All Homeless Students, SY 2013-14

Number of Students

1,007

Percent Change from SY 2010-11

28%

Borough Rank (Out of 14 CDs in Queens)

Citywide Rank (Out of 59 CDs in New York City)



Homeless Students That Are Doubled Up

Percent of Students

68%

Percent Change from SY 2010–11

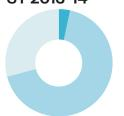
Homeless Students in Shelter

Percent of Students

24%

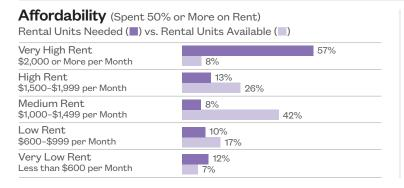
Percent Change from SY 2010–11

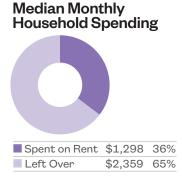
Homelessness and Poverty Among All Students, SY 2013-14



Homeless	4%
Housed, Low Income	67%
Housed, Not Low Income	29%

Stability Indicators





		,6
CD	Queens	NYC
9%	8%	8%
30%	20%	20%
24%	26%	32%
5%	14%	17%
55,324	\$57,241	\$52,996
37 %	32%	29%
2%	13%	11%
3	% 0% 4% 5% 55,324 7%	% 8% 0% 20% 4% 26% 5% 14% 555,324 \$57,241 7% 32%

