On the Map: Community Snapshots Family Homelessness in Your Community

Rego Park/Forest Hills

Queens Community District 6



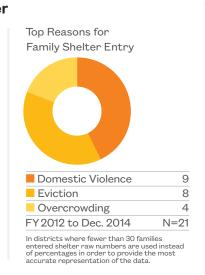
Homelessness and Poverty

Number of Families, FY 2014 Percent Change from FY 2013 to FY 2014 3%

Borough Rank (Out of 14 CDs in Queens)

Citywide Rank (Out of 59 CDs in New York City)

____56⊢



All Homeless Students, SY 2013-14

Number of Students

334

Percent Change from SY 2010-11

Homeless Students

That Are Doubled Up

Percent Change from SY 2010-11

27%

Percent of Students

76%

Borough Rank (Out of 14 CDs in Queens)

Citywide Rank (Out of 59 CDs in New York City)

Homeless Students in Shelter

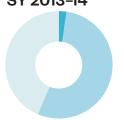
Percent of Students

16%

Percent Change from SY 2010-11

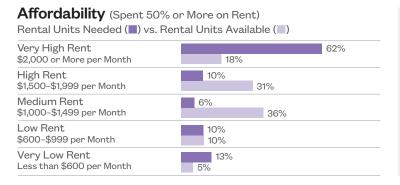
2%

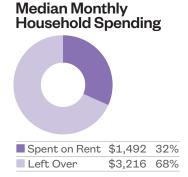
Homelessness and Poverty Among All Students, SY 2013-14



Homeless	2%
Housed, Low Income	54%
Housed, Not Low Income	43%

Stability Indicators





	CD	Queens	NYC
Unemployment	6 %	8%	8%
Adults with Less than a			
High School Degree	23%	20%	20%
People Living Below 150% of			
Federal Poverty Level	18%	26%	32%
Food Insecure	12%	14%	17%
Median Household Income	\$61,290	\$57,241	\$52,996
Severely Rent Burdened	26%	32%	29%
Overcrowded	8%	13%	11%

