On the Map: Community Snapshots Family Homelessness in Your Community

Elmhurst/Corona

Queens Community District 4





Number of Families, FY 2014

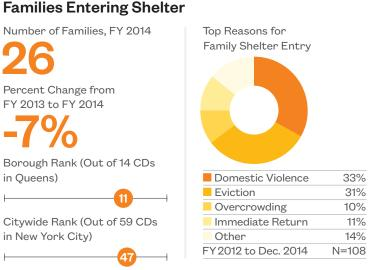
Percent Change from FY 2013 to FY 2014

Borough Rank (Out of 14 CDs in Queens)



Citywide Rank (Out of 59 CDs in New York City)





All Homeless Students, SY 2013-14

Number of Students

Percent Change from SY 2010-11

Borough Rank (Out of 14 CDs in Queens)



Citywide Rank (Out of 59 CDs in New York City)



Homeless Students That Are Doubled Up

Percent of Students

87%

Percent Change from SY 2010-11

Homeless Students in Shelter

Percent of Students

10%

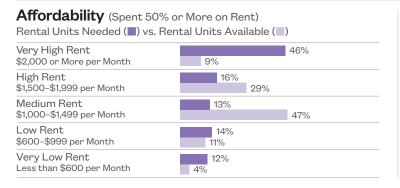
Percent Change from SY 2010-11

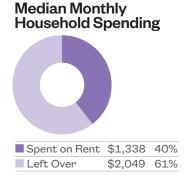




Homeless	4%
Housed, Low Income	74%
Housed, Not Low Income	22%

Stability Indicators





	CD	Queens	NYC
Unemployment	6%	8%	8%
Adults with Less than a			
High School Degree	8%	20%	20%
People Living Below 150% of			
Federal Poverty Level	41%	26%	32%
Food Insecure	14%	14%	17%
Median Household Income	\$45,264	\$57,241	\$52,996
Severely Rent Burdened	37%	32%	29%
Overcrowded	28%	13%	11%

