On the Map: Community Snapshots Family Homelessness in Your Community

Jackson Heights

Queens Community District 3



Homelessness and Poverty

Families Entering Shelter

Number of Families, FY 2014

Percent Change from FY 2013 to FY 2014

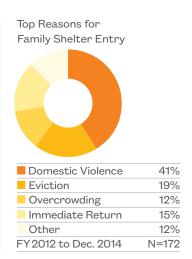
31%

Borough Rank (Out of 14 CDs in Oueens)



Citywide Rank (Out of 59 CDs in New York City)





All Homeless Students, SY 2013-14

Number of Students

920

Percent Change from SY 2010-11

61%

Borough Rank (Out of 14 CDs in Queens)

Citywide Rank (Out of 59 CDs

in New York City)

H

Percent of Students

Homeless Students

That Are Doubled Up

86%

Percent Change from SY 2010-11

64%

Homeless Students in Shelter

Percent of Students

13%

Percent Change from SY 2010-11

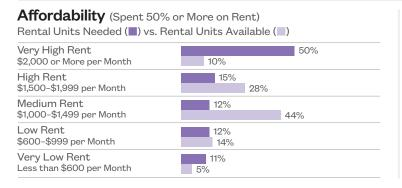
63%

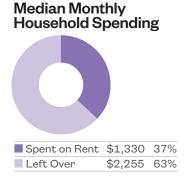
Homelessness and Poverty Among All Students, SY 2013-14



Homeless	6%
Housed, Low Income	75%
Housed, Not Low Income	19%

Stability Indicators





	CD	Queens	NYC
Unemployment	7 %	8%	8%
Adults with Less than a			
High School Degree	21%	20%	20%
People Living Below 150% of			
Federal Poverty Level	32 %	26%	32%
Food Insecure	13%	14%	17%
Median Household Income	\$49,610	\$57,241	\$52,996
Severely Rent Burdened	35%	32%	29%
Overcrowded	20%	13%	11%

