# On the Map: Community Snapshots Family Homelessness in Your Community

## The Rockaways

Queens Community District 14



### Homelessness and Poverty

#### Families Entering Shelter

Number of Families, FY 2014

Percent Change from FY 2013 to FY 2014

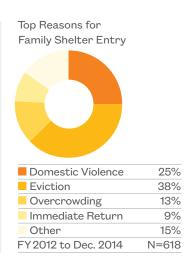
-5%

Borough Rank (Out of 14 CDs in Oueens)



Citywide Rank (Out of 59 CDs in New York City)





#### All Homeless Students, SY 2013-14

Number of Students

894

Percent Change from SY 2010-11

35%

Borough Rank (Out of 14 CDs in Queens)

**8** 

Citywide Rank (Out of 59 CDs in New York City)



#### Homeless Students That Are Doubled Up

Percent of Students

**49**%

Percent Change from SY 2010-11

## Homeless Students in Shelter

Percent of Students

35%

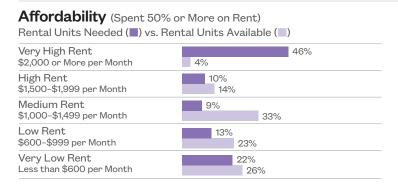
Percent Change from SY 2010-11

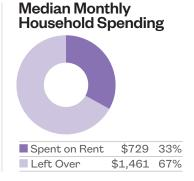
#### Homelessness and Poverty Among All Students, SY 2013-14



Homeless	7%
Housed, Low Income	70%
Housed, Not Low Income	23%

## Stability Indicators





	CD	Queens	NYC
Unemployment	8%	8%	8%
Adults with Less than a			
High School Degree	0%	20%	20%
People Living Below 150% of			
Federal Poverty Level	<b>29</b> %	26%	32%
Food Insecure	20%	14%	17%
Median Household Income	\$44,239	\$57,241	\$52,996
Severely Rent Burdened	32%	32%	29%
Overcrowded	<b>7</b> %	13%	11%

