# On the Map: Community Snapshots Family Homelessness in Your Community

## Queens Village

Queens Community District 13



### Homelessness and Poverty

#### **Families Entering Shelter**

Number of Families, FY 2014

Percent Change from FY 2013 to FY 2014

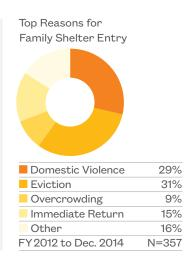
-13%

Borough Rank (Out of 14 CDs in Oueens)



Citywide Rank (Out of 59 CDs in New York City)





#### All Homeless Students, SY 2013-14

Number of Students

1,082

Percent Change from SY 2010-11

**27**%

Borough Rank (Out of 14 CDs in Queens)



Citywide Rank (Out of 59 CDs in New York City)



#### Homeless Students That Are Doubled Up

Percent of Students

**57**%

Percent Change from SY 2010-11

## Homeless Students in Shelter

Percent of Students

**32**%

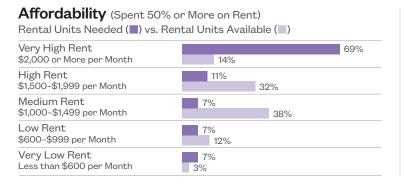
Percent Change from SY 2010-11

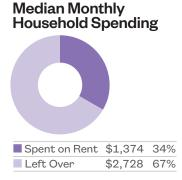
#### Homelessness and Poverty Among All Students, SY 2013-14



Homeless	5%
Housed, Low Income	64%
Housed, Not Low Income	32%

## **Stability Indicators**





	1		
	CD	Queens	NYC
Unemployment	8%	8%	8%
Adults with Less than a			
High School Degree	14%	20%	20%
People Living Below 150% of			
Federal Poverty Level	15%	26%	32%
Food Insecure	15%	14%	17%
Median Household Income	\$75,732	\$57,241	\$52,996
Severely Rent Burdened	34%	32%	29%
Overcrowded	<b>7</b> %	13%	11%

