On the Map: Community Snapshots Family Homelessness in Your Community

Jamaica/St. Albans

Queens Community District 12



Homelessness and Poverty

Families Entering Shelter

Number of Families, FY 2014

Percent Change from FY 2013 to FY 2014

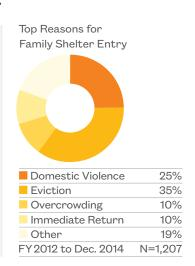
-8%

Borough Rank (Out of 14 CDs in Oueens)



Citywide Rank (Out of 59 CDs in New York City)





All Homeless Students, SY 2013-14

Number of Students

2,612

Percent Change from SY 2010-11

21%

Borough Rank (Out of 14 CDs in Queens)



Citywide Rank (Out of 59 CDs in New York City)



Homeless Students That Are Doubled Up

Percent of Students

49%

Percent Change from SY 2010-11

Homeless Students in Shelter

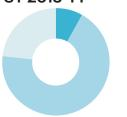
Percent of Students

36%

Percent Change from SY 2010-11

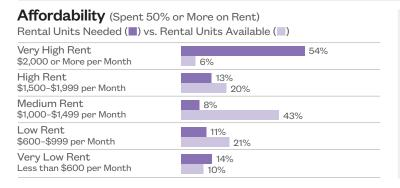
0%

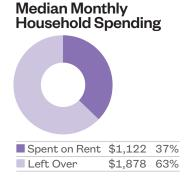
Homelessness and Poverty Among All Students, SY 2013-14



| Homeless | 8% |
|---------------------------|-----|
| Housed, Low Income | 69% |
| Housed, Not Low Income | 23% |

Stability Indicators





| | CD | Queens | NYC |
|-----------------------------|----------|----------|----------|
| Unemployment | 13% | 8% | 8% |
| Adults with Less than a | | | |
| High School Degree | 24% | 20% | 20% |
| People Living Below 150% of | | | |
| Federal Poverty Level | 24% | 26% | 32% |
| Food Insecure | 22% | 14% | 17% |
| Median Household Income | \$52,537 | \$57,241 | \$52,996 |
| Severely Rent Burdened | 37% | 32% | 29% |
| Overcrowded | 11% | 13% | 11% |

