## **On the Map: Community Snapshots** Family Homelessness in Your Community **Howard Beach Queens Community District 10**

## **Homelessness and Poverty**

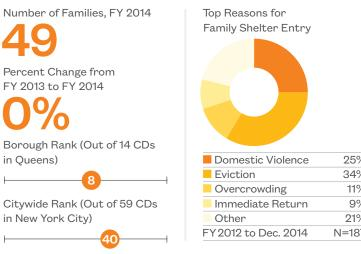
## **Families Entering Shelter**

Percent Change from

FY 2013 to FY 2014

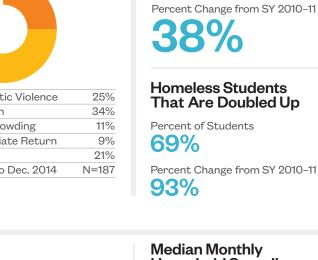
in Queens)

in New York City)



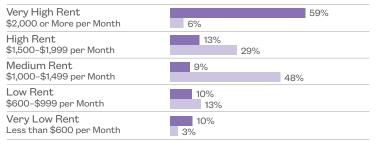
## **Stability Indicators**

Affordability (Spent 50% or More on Rent)



ICPH is an independent, New York City-based







All Homeless Students, SY 2013-14

Borough Rank (Out of 14 CDs

Citywide Rank (Out of 59 CDs

Homeless Students

Percent Change from SY 2010-11

in Queens)

in New York City)

in Shelter

23%

-19%

Percent of Students

Number of Students

6

	CD	Queens	NYC
Unemployment	9%	8%	8%
Adults with Less than a			
High School Degree	25%	20%	20%
People Living Below 150% of			
Federal Poverty Level	<b>26</b> %	26%	32%
Food Insecure	<b>12</b> %	14%	17%
Median Household Income	\$60,946	\$57,241	\$52,996
Severely Rent Burdened	40%	32%	29%
Overcrowded	11%	13%	11%

Note: Some percentages do not add up to 100% due to rounding. For detailed Sources & Data Notes please go to "On the Map: Community Snapshots, Family Homelessness in Your Community" in the Publications section of our website at www.icphusa.org and download Sources & Data Notes.



Homelessness and **Poverty Among** 

All Students.

SY 2013-14

Homeless

Low Income

Not Low Income

Housed.

Housed.

4%

73%

23%

ICPH Institute for Children, Poverty & Homelessness public policy organization that works on the issues of poverty and family homelessness. Visit our website or email info@ICPHusa.org.

www.ICPHusa.org