On the Map: Community Snapshots Family Homelessness in Your Community Manhattanville Manhattan Community District 9

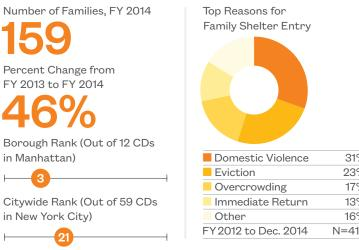
Homelessness and Poverty

Families Entering Shelter

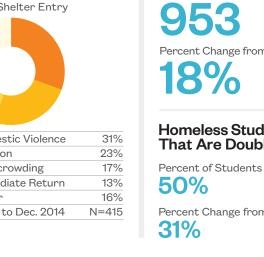
Percent Change from FY 2013 to FY 2014

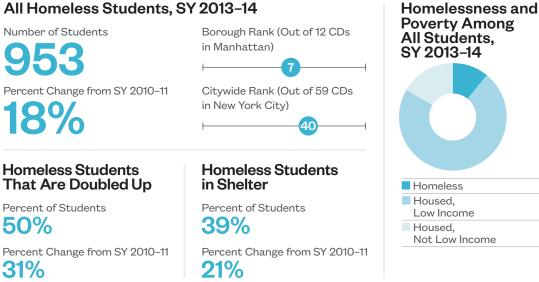
in Manhattan)

in New York City)



Stability Indicators

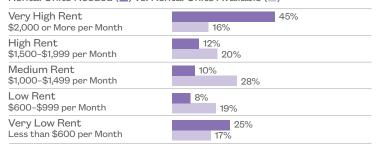


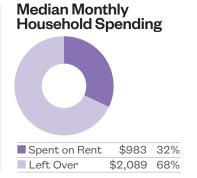


Affordability (Spent 50% or More on Rent) Rental Units Needed (
) vs. Rental Units Available (
)

ICPH Institute for Children, Poverty & Homelessness

www.ICPHusa.org





12		
CD	Manhattan	NYC
8%	7%	8%
21 %	13%	20%
39%	26%	32%
20%	16%	17%
\$42,235	\$76,089	\$52,996
31%	22%	29%
6%	6%	11%
	8% 21% 39% 20% \$42,235 31%	8% 7% 21% 13% 39% 26% 20% 16% \$42,235 \$76,089 31% 22%

ICPH is an independent, New York City-based public policy organization that works on the issues of poverty and family homelessness. Visit our website or email info@ICPHusa.org.

Note: Some percentages do not add up to 100% due to rounding. For detailed Sources & Data Notes please go to "On the Map: Community Snapshots, Family Homelessness in Your Community" in the Publications section of our website at www.icphusa.org and download Sources & Data Notes.



11%

73%

17%

Jib.