On the Map: Community Snapshots Family Homelessness in Your Community

Murray Hill/Stuyvesant

Manhattan Community District 6



Homelessness and Poverty

Families Entering Shelter

Number of Families, FY 2014

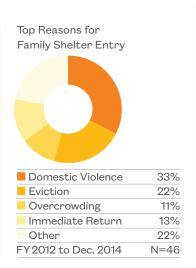
Percent Change from FY 2013 to FY 2014

Borough Rank (Out of 12 CDs in Manhattan)



Citywide Rank (Out of 59 CDs in New York City)





All Homeless Students, SY 2013-14

Number of Students

Percent Change from SY 2010-11

Borough Rank (Out of 12 CDs in Manhattan)

Citywide Rank (Out of 59 CDs in New York City)

Homeless Students That Are Doubled Up

Percent of Students

57%

Percent Change from SY 2010-11

Homeless Students in Shelter

Percent of Students

31%

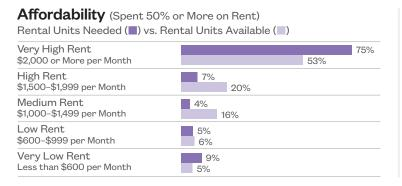
Percent Change from SY 2010-11

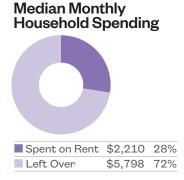
Homelessness and **Poverty Among** All Students. SY 2013-14



Homeless	5%
Housed, Low Income	54%
Housed, Not Low Income	41%

Stability Indicators





	1	1	
	•		1
	CD	Manhattan	NYC
Unemployment	4%	7%	8%
Adults with Less than a			
High School Degree	25 %	13%	20%
People Living Below 150% of			
Federal Poverty Level	13%	26%	32%
Food Insecure	12 %	16%	17%
Median Household Income	\$105,625	\$76,089	\$52,996
Severely Rent Burdened	18%	22%	29%
Overcrowded	3%	6%	11%

