## **On the Map: Community Snapshots** Family Homelessness in Your Community **East Harlem** Manhattan Community District 11

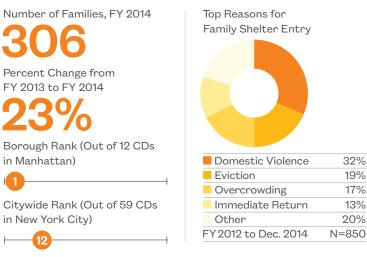
## **Homelessness and Poverty**

## **Families Entering Shelter**

FY 2013 to FY 2014

in Manhattan)

in New York City)

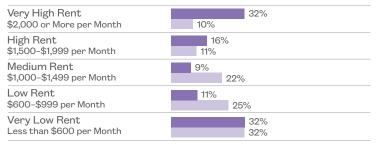


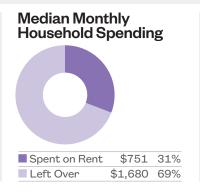
## **Stability Indicators**



ICPH Institute for Children, Poverty & Homelessness

www.ICPHusa.org





Percent Change from SY 2010-11

**60%** 

	CD	Manhattan	NYC
Unemployment	11%	7%	8%
Adults with Less than a			
High School Degree	<b>28</b> %	13%	20%
People Living Below 150% of			
Federal Poverty Level	<b>51%</b>	26%	32%
Food Insecure	<b>23</b> %	16%	17%
Median Household Income	\$31,340	\$76,089	\$52,996
Severely Rent Burdened	<b>24</b> %	22%	29%
Overcrowded	9%	6%	11%

ICPH is an independent, New York City-based public policy organization that works on the issues of poverty and family homelessness. Visit our website or email info@ICPHusa.org.

Note: Some percentages do not add up to 100% due to rounding. For detailed Sources & Data Notes please go to "On the Map: Community Snapshots, Family Homelessness in Your Community" in the Publications section of our website at www.icphusa.org and download Sources & Data Notes.



**May 2016** 

All Homeless Students, SY 2013-14 Homelessness and **Poverty Among** Number of Students Borough Rank (Out of 12 CDs All Students, in Manhattan) SY 2013-14 Percent Change from SY 2010-11 Citywide Rank (Out of 59 CDs in New York City) Homeless Students Homeless Students That Are Doubled Up in Shelter Homeless Housed. Percent of Students Percent of Students Low Income 40% 50% Housed.

21%

Percent Change from SY 2010-11

13% 66%

Not Low Income 21%