# On the Map: Community Snapshots Family Homelessness in Your Community

## **Crown Heights South**

Brooklyn Community District 9



### Homelessness and Poverty

#### Families Entering Shelter

Number of Families, FY 2014

Percent Change from FY 2013 to FY 2014

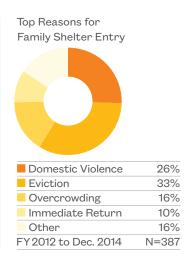
-10%

Borough Rank (Out of 18 CDs in Brooklyn)



Citywide Rank (Out of 59 CDs in New York City)





#### All Homeless Students, SY 2013-14

Number of Students

1,096

Percent Change from SY 2010-11

**7**%

Borough Rank (Out of 18 CDs in Brooklyn)



Citywide Rank (Out of 59 CDs in New York City)



#### Homeless Students That Are Doubled Up

Percent of Students

**45**%

Percent Change from SY 2010-11

## Homeless Students in Shelter

Percent of Students

44%

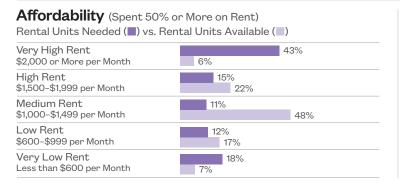
Percent Change from SY 2010–11

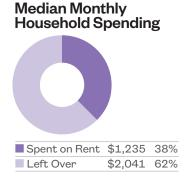
#### Homelessness and Poverty Among All Students, SY 2013-14



Homeless	9%
Housed, Low Income	75%
Housed, Not Low Income	16%

## **Stability Indicators**





			,6
	CD	Brooklyn	NYC
Unemployment	11%	9%	8%
Adults with Less than a			
High School Degree	<b>37</b> %	20%	20%
People Living Below 150% of			
Federal Poverty Level	<b>32</b> %	35%	32%
Food Insecure	28%	20%	17%
Median Household Income	\$41,814	\$47,966	\$52,996
Severely Rent Burdened	36%	32%	29%
Overcrowded	10%	13%	11%

