On the Map: Community Snapshots Family Homelessness in Your Community

Crown Heights North

Brooklyn Community District 8



Homelessness and Poverty

Families Entering Shelter

Number of Families, FY 2014

Percent Change from FY 2013 to FY 2014

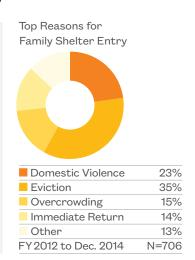
10%

Borough Rank (Out of 18 CDs in Brooklyn)



Citywide Rank (Out of 59 CDs in New York City)





All Homeless Students, SY 2013-14

Number of Students

973

Percent Change from SY 2010-11

5%

Borough Rank (Out of 18 CDs in Brooklyn)



Citywide Rank (Out of 59 CDs in New York City)



Homeless Students That Are Doubled Up

Percent of Students

50%

Percent Change from SY 2010-11

Homeless Students in Shelter

Percent of Students

42%

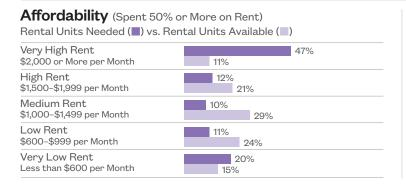
Percent Change from SY 2010–11

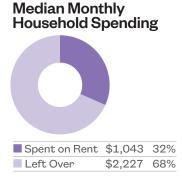
Homelessness and Poverty Among All Students, SY 2013-14



Homeless	14%
Housed, Low Income	71%
Housed, Not Low Income	15%

Stability Indicators





	CD	Brooklyn	NYC
Unemployment	8%	9%	8%
Adults with Less than a			
High School Degree	24%	20%	20%
People Living Below 150% of			
Federal Poverty Level	35 %	35%	32%
Food Insecure	26%	20%	17%
Median Household Income	\$44,904	\$47,966	\$52,996
Severely Rent Burdened	30%	32%	29%
Overcrowded	8%	13%	11%

