On the Map: Community Snapshots Family Homelessness in Your Community

Sunset Park

Brooklyn Community District 7



Homelessness and Poverty

Families Entering Shelter

Number of Families, FY 2014

Percent Change from FY 2013 to FY 2014

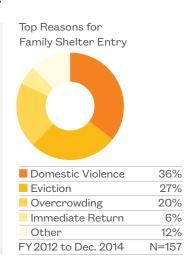
27%

Borough Rank (Out of 18 CDs in Brooklyn)



Citywide Rank (Out of 59 CDs in New York City)





All Homeless Students, SY 2013-14

Number of Students

996

Percent Change from SY 2010-11

59%

Borough Rank (Out of 18 CDs in Brooklyn)

wide Rank (Out of 5

Citywide Rank (Out of 59 CDs in New York City)



Homeless Students That Are Doubled Up

Percent of Students

83%

Percent Change from SY 2010–11

Homeless Students in Shelter

Percent of Students

13%

Percent Change from SY 2010-11

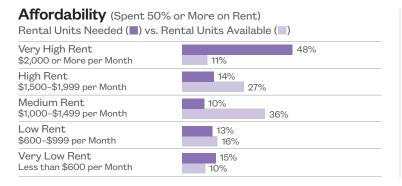
-20%

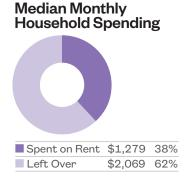
Homelessness and Poverty Among All Students, SY 2013-14



Homeless	6%
Housed, Low Income	71%
Housed, Not Low Income	22%

Stability Indicators





			,6
	CD	Brooklyn	NYC
Unemployment	7 %	9%	8%
Adults with Less than a			
High School Degree	20%	20%	20%
People Living Below 150% of			
Federal Poverty Level	44%	35%	32%
Food Insecure	17 %	20%	17%
Median Household Income	\$48,051	\$47,966	\$52,996
Severely Rent Burdened	36%	32%	29%
Overcrowded	26 %	13%	11%

