On the Map: Community Snapshots Family Homelessness in Your Community **East New York Brooklyn Community District 5**

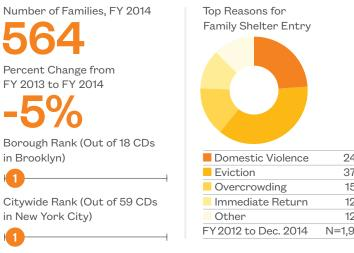
Homelessness and Poverty

Families Entering Shelter

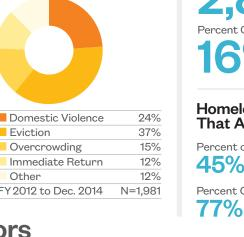
Percent Change from FY 2013 to FY 2014

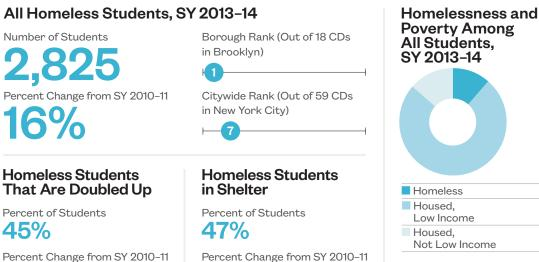
in Brooklyn)

in New York City)



Stability Indicators



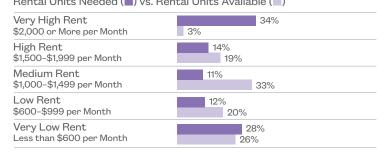


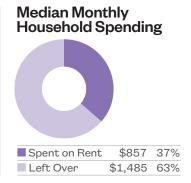
-7%

Affordability (Spent 50% or More on Rent) Rental Units Needed (
) vs. Rental Units Available (
)

ICPH Institute for Children, Poverty & Homelessness

www.ICPHusa.org





	CD	Brooklyn	NYC
Unemployment	8%	9%	8%
Adults with Less than a			
High School Degree	14%	20%	20%
People Living Below 150% of			
Federal Poverty Level	43 %	35%	32%
Food Insecure	24 %	20%	17%
Median Household Income	\$32,996	\$47,966	\$52,996
Severely Rent Burdened	33%	32%	29%
Overcrowded	15%	13%	11%

ICPH is an independent, New York City-based public policy organization that works on the issues of poverty and family homelessness. Visit our website or email info@ICPHusa.org.

Note: Some percentages do not add up to 100% due to rounding. For detailed Sources & Data Notes please go to "On the Map: Community Snapshots, Family Homelessness in Your Community" in the Publications section of our website at www.icphusa.org and download Sources & Data Notes.



11%

75%

14%