On the Map: Community Snapshots Family Homelessness in Your Community

Bushwick

Brooklyn Community District 4



Homelessness and Poverty Among

All Students,

SY 2013-14

Housed.

Not Low Income

Homelessness and Poverty

Families Entering Shelter

Number of Families, FY 2014

Percent Change from FY 2013 to FY 2014

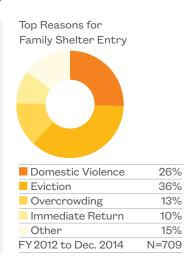
5%

Borough Rank (Out of 18 CDs in Brooklyn)



Citywide Rank (Out of 59 CDs in New York City)





All Homeless Students, SY 2013-14

Number of Students

1,564

Percent Change from SY 2010-11

13%

Borough Rank (Out of 18 CDs in Brooklyn)



Citywide Rank (Out of 59 CDs in New York City)



Homeless Students That Are Doubled Up

Percent of Students

55%


Percent Change from SY 2010-11

Homeless Students in Shelter

Percent of Students

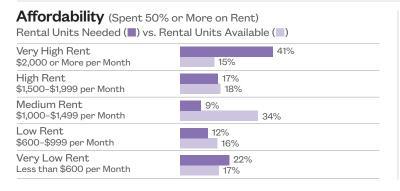
36%

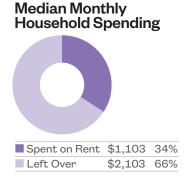
Percent Change from SY 2010-11



12%

Stability Indicators





			,6
	CD	Brooklyn	NYC
Unemployment	14%	9%	8%
Adults with Less than a			
High School Degree	23 %	20%	20%
People Living Below 150% of			
Federal Poverty Level	40%	35%	32%
Food Insecure	20%	20%	17%
Median Household Income	\$40,484	\$47,966	\$52,996
Severely Rent Burdened	31%	32%	29%
Overcrowded	13%	13%	11%

