On the Map: Community Snapshots

Family Homelessness in Your Community

Fort Greene/Brooklyn Heights

Brooklyn Community District 2



Homelessness and Poverty

Families Entering Shelter

Number of Families, FY 2014

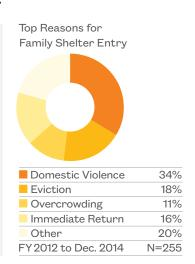
Percent Change from FY 2013 to FY 2014

Borough Rank (Out of 18 CDs in Brooklyn)



Citywide Rank (Out of 59 CDs in New York City)





All Homeless Students, SY 2013-14

Number of Students

Percent Change from SY 2010-11

Borough Rank (Out of 18 CDs in Brooklyn)

Citywide Rank (Out of 59 CDs in New York City)

Homeless Students That Are Doubled Up

Percent of Students

36%

Percent Change from SY 2010-11

Homeless Students in Shelter

Percent of Students

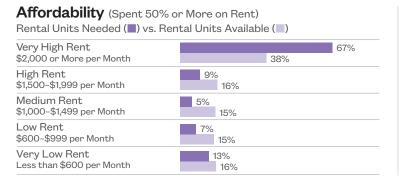
Percent Change from SY 2010-11

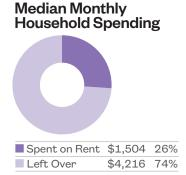
Homelessness and **Poverty Among** All Students, SY 2013-14



Homeless	6%
Housed, Low Income	62%
Housed, Not Low Income	32%

Stability Indicators





	CD	Brooklyn	NYC
Unemployment	9%	9%	8%
Adults with Less than a			
High School Degree	8%	20%	20%
People Living Below 150% of			
Federal Poverty Level	26%	35%	32%
Food Insecure	18%	20%	17%
Median Household Income	\$84,568	\$47,966	\$52,996
Severely Rent Burdened	19%	32%	29%
Overcrowded	8%	13%	11%

