On the Map: Community Snapshots Family Homelessness in Your Community Canarsie **Brooklyn Community District 18**

Homelessness and Poverty

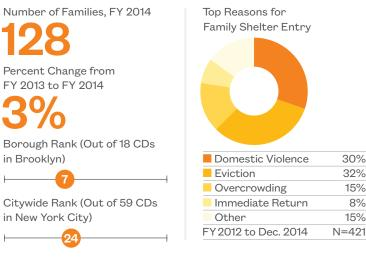
Families Entering Shelter

Percent Change from

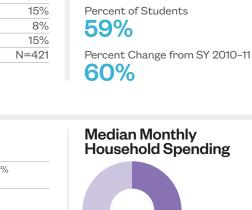
FY 2013 to FY 2014

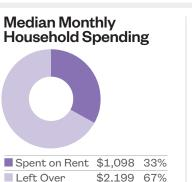
in Brooklyn)

in New York City)



Stability Indicators





	CD	Brooklyn	NYC
Unemployment	8%	9%	8%
Adults with Less than a			
High School Degree	14%	20%	20%
People Living Below 150% of			
Federal Poverty Level	21 %	35%	32%
Food Insecure	18%	20%	17%
Median Household Income	\$62,090	\$47,966	\$52,996
Severely Rent Burdened	30%	32%	29%
Overcrowded	8%	13%	11%

Note: Some percentages do not add up to 100% due to rounding. For detailed Sources & Data Notes please go to "On the Map: Community Snapshots, Family Homelessness in Your Community" in the Publications section of our website at www.icphusa.org and download Sources & Data Notes.



May 2016

6%

63%

31%

All Homeless Students, SY 2013-14 Homelessness and **Poverty Among** Number of Students Borough Rank (Out of 18 CDs All Students, in Brooklyn) SY 2013-14 Percent Change from SY 2010-11 Citywide Rank (Out of 59 CDs in New York City) 25% Homeless Students Homeless Students That Are Doubled Up in Shelter Homeless Housed. Percent of Students Low Income 30% Housed. Not Low Income

-2%

Percent Change from SY 2010-11

Affordability (Spent 50% or More on Rent) Rental Units Needed (
) vs. Rental Units Available (
)

Very High Rent		59%
\$2,000 or More per Month	7%	
High Rent \$1,500-\$1,999 per Month	14%	
Medium Rent \$1,000-\$1,499 per Month	9%	
Low Rent \$600-\$999 per Month	8%	
Very Low Rent Less than \$600 per Month	10%	

www.ICPHusa.org

ICPH Institute for Children, Poverty & Homelessness

ICPH is an independent, New York City-based public policy organization that works on the issues of poverty and family homelessness. Visit our website or email info@ICPHusa.org.