On the Map: Community Snapshots Family Homelessness in Your Community

Sheepshead Bay

Brooklyn Community District 15



Homelessness and Poverty

Families Entering Shelter

Number of Families, FY 2014

Percent Change from FY 2013 to FY 2014

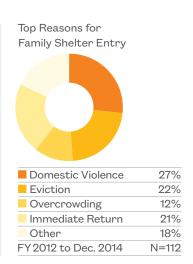
12%

Borough Rank (Out of 18 CDs in Brooklyn)



Citywide Rank (Out of 59 CDs in New York City)





All Homeless Students, SY 2013-14

Number of Students

731

Percent Change from SY 2010-11

Homeless Students

Percent of Students

That Are Doubled Up

Percent Change from SY 2010-11

16%

Borough Rank (Out of 18 CDs in Brooklyn)

Citywide Rank (Out of 59 CDs in New York City)

Homeless Students in Shelter

Percent of Students

17%

Percent Change from SY 2010-11

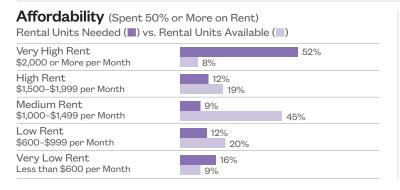
-14%

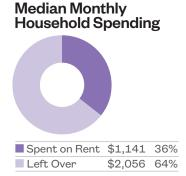
Homelessness and Poverty Among All Students, SY 2013-14



Homeless	4%
Housed, Low Income	63%
Housed, Not Low Income	33%

Stability Indicators





	CD	Brooklyn	NYC
Unemployment	7 %	9%	8%
Adults with Less than a			
High School Degree	28%	20%	20%
People Living Below 150% of			
Federal Poverty Level	28%	35%	32%
Food Insecure	14%	20%	17%
Median Household Income	\$52,717	\$47,966	\$52,996
Severely Rent Burdened	33%	32%	29%
Overcrowded	12%	13%	11%

