On the Map: Community Snapshots Family Homelessness in Your Community

Flatbush/Midwood

Brooklyn Community District 14



Homelessness and Poverty

Families Entering Shelter

Number of Families, FY 2014

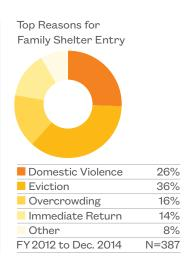
Percent Change from FY 2013 to FY 2014

4%

Borough Rank (Out of 18 CDs in Brooklyn)







All Homeless Students, SY 2013-14

Number of Students

1,097

Percent Change from SY 2010-11

24%

Borough Rank (Out of 18 CDs in Brooklyn)



Citywide Rank (Out of 59 CDs in New York City)



Homeless Students That Are Doubled Up

Percent of Students

69%

Percent Change from SY 2010-11

56%

Homeless Students in Shelter

Percent of Students

23%

Percent Change from SY 2010-11

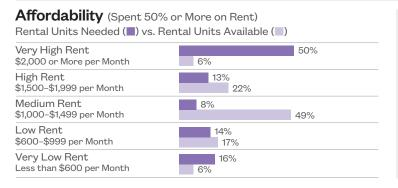
-17%

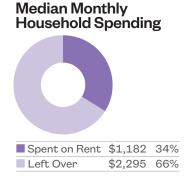
Homelessness and Poverty Among All Students, SY 2013-14



Homeless	5%
Housed, Low Income	62%
Housed, Not Low Income	33%

Stability Indicators





	+		
	CD	Brooklyn	NYC
Unemployment	9%	9%	8%
Adults with Less than a			
High School Degree	15%	20%	20%
People Living Below 150% of			
Federal Poverty Level	33%	35%	32%
Food Insecure	21%	20%	17%
Median Household Income	\$50,316	\$47,966	\$52,996
Severely Rent Burdened	34%	32%	29%
Overcrowded	18%	13%	11%

