On the Map: Community Snapshots Family Homelessness in Your Community **Coney Island Brooklyn Community District 13**

Homelessness and Poverty

Families Entering Shelter

Number of Families, FY 2014



Percent Change from FY 2013 to FY 2014

Borough Rank (Out of 18 CDs in Brooklyn)

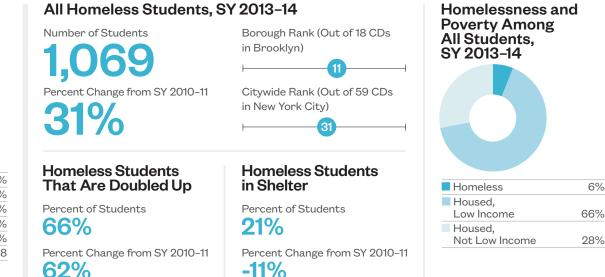
Citywide Rank (Out of 59 CDs

in New York City)

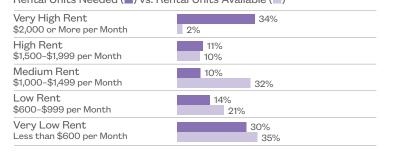
Top Reasons for Family Shelter Entry Domestic Violence Eviction Overcrowding Immediate Return Other FY 2012 to Dec. 2014

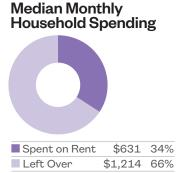
Stability Indicators





Affordability (Spent 50% or More on Rent) Rental Units Needed (
) vs. Rental Units Available (
)





public policy organization that works on the issues of

Visit our website or email info@ICPHusa.org.

poverty and family homelessness.

	CD	Brooklyn	NYC
Unemployment	9%	9%	8%
Adults with Less than a			
High School Degree	17%	20%	20%
People Living Below 150% of			
Federal Poverty Level	44%	35%	32%
Food Insecure	20%	20%	17%
Median Household Income	\$29,578	\$47,966	\$52,996
Severely Rent Burdened	32 %	32%	29%
Overcrowded	13%	13%	11%

ICPH is an independent, New York City-based

Note: Some percentages do not add up to 100% due to rounding. For detailed Sources & Data Notes please go to "On the Map: Community Snapshots, Family Homelessness in Your Community" in the Publications section of our website at www.icphusa.org and download Sources & Data Notes.



www.ICPHusa.org

ICPH Institute for Children, Poverty & Homelessness