On the Map: Community Snapshots Family Homelessness in Your Community **Unionport/Soundview Bronx Community District 9**

Homelessness and Poverty

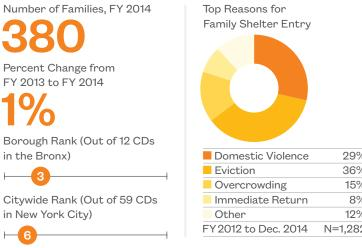
Families Entering Shelter

Percent Change from

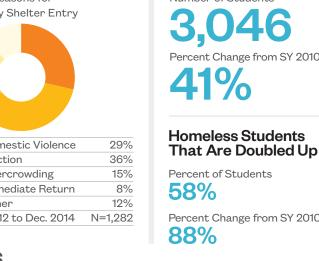
FY 2013 to FY 2014

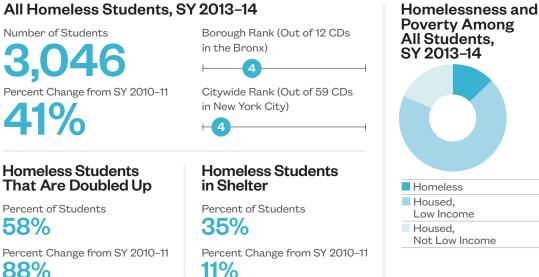
in the Bronx)

in New York City)



Stability Indicators



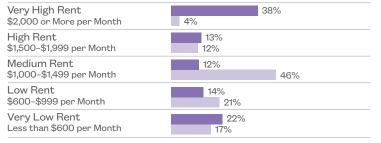


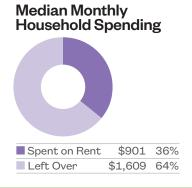
Affordability (Spent 50% or More on Rent)

ICPH Institute for Children, Poverty & Homelessness

www.ICPHusa.org







		K	
	CD	Borough	NYC
Unemployment	14%	12%	8%
Adults with Less than a			
High School Degree	30%	30%	20%
People Living Below 150% of			
Federal Poverty Level	44%	46%	32%
Food Insecure	19%	22%	17%
Median Household Income	\$36,058	\$33,712	\$52,996
Severely Rent Burdened	35%	35%	29%
Overcrowded	11%	12%	11%

ICPH is an independent, New York City-based public policy organization that works on the issues of poverty and family homelessness. Visit our website or email info@ICPHusa.org.

Note: Some percentages do not add up to 100% due to rounding. For detailed Sources & Data Notes please go to "On the Map: Community Snapshots, Family Homelessness in Your Community" in the Publications section of our website at www.icphusa.org and download Sources & Data Notes.



13%

69%

18%

Jib.