On the Map: Community Snapshots Family Homelessness in Your Community

Riverdale

Bronx Community District 8



Homelessness and Poverty

Families Entering Shelter

Number of Families, FY 2014

Percent Change from FY 2013 to FY 2014

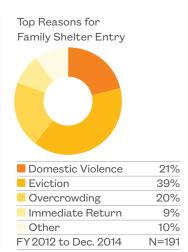
-2%

Borough Rank (Out of 12 CDs in the Bronx)



Citywide Rank (Out of 59 CDs in New York City)





All Homeless Students, SY 2013-14

Number of Students

1,230

Percent Change from SY 2010-11

37%

Borough Rank (Out of 12 CDs in the Bronx)

Citywide Rank (Out of 59 CDs in New York City)



Homeless Students That Are Doubled Up

Percent of Students

69%

Percent Change from SY 2010–11 104%

Homeless Students in Shelter

Percent of Students

22%

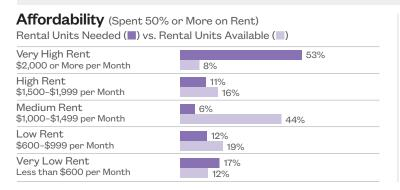
Percent Change from SY 2010-11

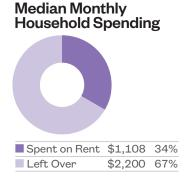
Homelessness and Poverty Among All Students, SY 2013-14



Homeless	10%
Housed, Low Income	62%
Housed, Not Low Income	28%

Stability Indicators





4		
CD	Borough	NYC
10%	12%	8%
17 %	30%	20%
30%	46%	32%
15%	22%	17%
\$54,224	\$33,712	\$52,996
32 %	35%	29%
12%	12%	11%
	10% 17% 30% 15% \$54,224 32%	10% 12% 17% 30% 30% 46% 15% 22% \$54,224 \$33,712 32% 35%

