On the Map: Community Snapshots Family Homelessness in Your Community

Bedford Park

Bronx Community District 7



Homelessness and Poverty

Families Entering Shelter

Number of Families, FY 2014

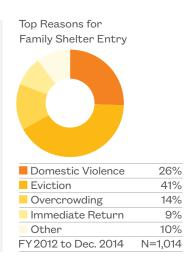
Percent Change from FY 2013 to FY 2014

-6%

Borough Rank (Out of 12 CDs in the Bronx)

Citywide Rank (Out of 59 CDs in New York City)





All Homeless Students, SY 2013-14

Number of Students

3,269

Percent Change from SY 2010-11

57%

Borough Rank (Out of 12 CDs in the Bronx)

____3

Citywide Rank (Out of 59 CDs in New York City)

⊢3

Homeless Students That Are Doubled Up

Percent of Students 72%

Percent Change from SY 2010-11

Homeless Students in Shelter

Percent of Students

24%

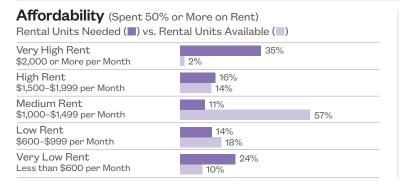
Percent Change from SY 2010–11

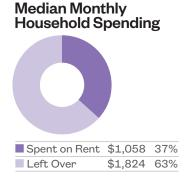
Homelessness and Poverty Among All Students, SY 2013-14



Homeless	15%
Housed, Low Income	68%
Housed, Not Low Income	17%

Stability Indicators





1	S. Ki	,
CD	Borough	NYC
14%	9%	8%
33%	30%	20%
45%	46%	32%
22%	22%	17%
\$35,495	\$33,712	\$52,996
36%	35%	29%
16%	12%	11%
	14% 33% 45% 22% \$35,495 36%	14% 9% 33% 30% 45% 46% 22% 22% \$35,495 \$33,712 36% 35%

