On the Map: Community Snapshots Family Homelessness in Your Community

East Tremont

Bronx Community District 6



Homelessness and Poverty

Families Entering Shelter

Number of Families, FY 2014

Percent Change from FY 2013 to FY 2014

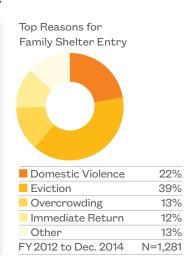
-21%

Borough Rank (Out of 12 CDs in the Bronx)



Citywide Rank (Out of 59 CDs in New York City)





All Homeless Students, SY 2013-14

Number of Students

2,935

Percent Change from SY 2010-11

47%

Borough Rank (Out of 12 CDs in the Bronx)

-5

Citywide Rank (Out of 59 CDs in New York City)

- 5

Homeless Students That Are Doubled Up

Percent of Students

44%

Percent Change from SY 2010-11 126%

Homeless Students in Shelter

Percent of Students

50%

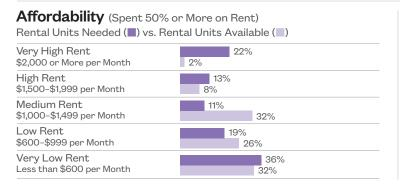
Percent Change from SY 2010-11

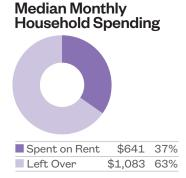
Homelessness and Poverty Among All Students, SY 2013-14



Homeless	14%	
Housed, Low Income	75%	
Housed, Not Low Income	10%	

Stability Indicators





	4	A. C.	,6
	CD	Borough	NYC
Unemployment	14%	12%	8%
Adults with Less than a			
High School Degree	38%	30%	20%
People Living Below 150% of			
Federal Poverty Level	63 %	46%	32%
Food Insecure	27%	22%	17%
Median Household Income	\$22,041	\$33,712	\$52,996
Severely Rent Burdened	36%	35%	29%
Overcrowded	11%	12%	11%

