On the Map: Community Snapshots Family Homelessness in Your Community Concourse/Highbridge Bronx Community District 4

Homelessness and Poverty

Families Entering Shelter



419

Percent Change from FY 2013 to FY 2014

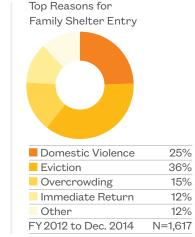
-20%

Borough Rank (Out of 12 CDs in the Bronx)

2 Citywide Rank (Out of 59

Citywide Rank (Out of 59 CDs in New York City)







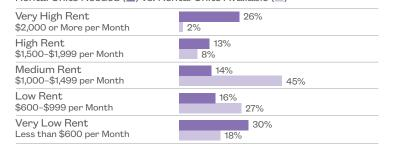
45%

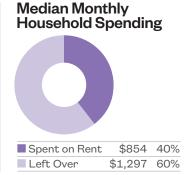
Percent Change from SY 2010-11

Percent Change from SY 2010-11

	CD	Borough	NYC
Unemployment	11%	12%	8%
Adults with Less than a			
High School Degree	37%	30%	20%
People Living Below 150% of			
Federal Poverty Level	57%	46%	32%
Food Insecure	25%	22%	17%
Median Household Income	\$27,203	\$33,712	\$52,996
Severely Rent Burdened	39%	35%	29%
Overcrowded	16%	12%	11%

Affordability (Spent 50% or More on Rent) Rental Units Needed (
) vs. Rental Units Available (
)





Note: Some percentages do not add up to 100% due to rounding. For detailed *Sources & Data Notes* please go to "On the Map: Community Snapshots, Family Homelessness in Your Community" in the Publications section of our website at www.icphusa.org and download *Sources & Data Notes*.



May 2016 Re-release Nov. 20

19%

72%

9%

www.ICPHusa.org

Institute for Children, Poverty & Homelessness

ICPH is an independent, New York City-based public policy organization that works on the issues of poverty and family homelessness. Visit our website or email info@ICPHusa.org.