On the Map: Community Snapshots Family Homelessness in Your Community

Hunts Point

Bronx Community District 2



Homelessness and Poverty

Families Entering Shelter

Number of Families, FY 2014

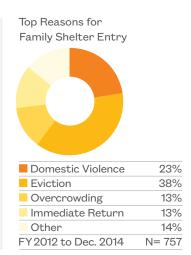
Percent Change from FY 2013 to FY 2014

-1%

Borough Rank (Out of 12 CDs in the Bronx)

Citywide Rank (Out of 59 CDs

in New York City)



All Homeless Students, SY 2013-14

Number of Students

1,796

Percent Change from SY 2010-11

30%

Borough Rank (Out of 12 CDs in the Bronx)

Citywide Rank (Out of 59 CDs in New York City)

---14

Homeless Students That Are Doubled Up

Percent of Students 35%

Percent Change from SY 2010-11

Homeless Students in Shelter

Percent of Students

56%

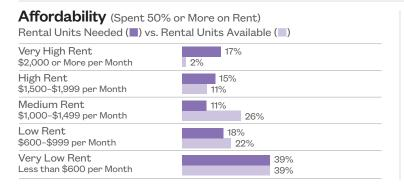
Percent Change from SY 2010-11 **24%**

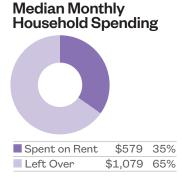
Homelessness and Poverty Among All Students, SY 2013-14



Homeless	21%
Housed, Low Income	69%
Housed, Not Low Income	10%

Stability Indicators





	4	A. C.	
	ĈD	Borough	NYC
Unemployment	11%	12%	8%
Adults with Less than a			
High School Degree	40%	30%	20%
People Living Below 150% of			
Federal Poverty Level	62 %	46%	32%
Food Insecure	26%	22%	17%
Median Household Income	\$21,116	\$33,712	\$52,996
Severely Rent Burdened	34%	35%	29%
Overcrowded	12%	12%	11%

