# **On the Map: Community Snapshots** Family Homelessness in Your Community Williamsbridge **Bronx Community District 12**

## **Homelessness and Poverty**

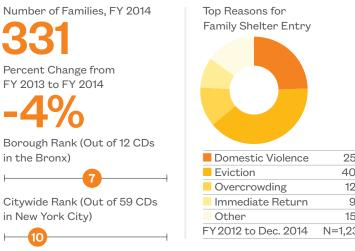
### **Families Entering Shelter**

Percent Change from

FY 2013 to FY 2014

in the Bronx)

in New York City)

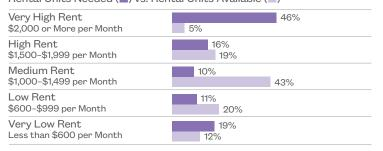


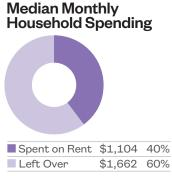
## **Stability Indicators**





#### Affordability (Spent 50% or More on Rent) Rental Units Needed ( ) vs. Rental Units Available ( )





All Homeless Students, SY 2013-14

	A start	
CD	Borough	NYC
14%	12%	8%
20%	30%	20%
30%	46%	32%
<b>24</b> %	22%	17%
\$44,906	\$33,712	\$52,996
38%	35%	29%
9%	12%	11%
	14% 20% 30% 24% \$44,906 38%	14%         12%           20%         30%           30%         46%           24%         22%           \$44,906         \$33,712           38%         35%

ICPH Institute for Children, Poverty & Homelessness

www.ICPHusa.org

ICPH is an independent, New York City-based public policy organization that works on the issues of poverty and family homelessness. Visit our website or email info@ICPHusa.org.

Note: Some percentages do not add up to 100% due to rounding. For detailed Sources & Data Notes please go to "On the Map: Community Snapshots, Family Homelessness in Your Community" in the Publications section of our website at www.icphusa.org and download Sources & Data Notes.



10%

72%

18%

Inc.

Homelessness and