On the Map: Community Snapshots Family Homelessness in Your Community

Pelham Parkway

Bronx Community District 11



Homelessness and Poverty

Families Entering Shelter

Number of Families, FY 2014

Percent Change from FY 2013 to FY 2014

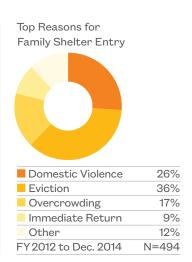
-3%

Borough Rank (Out of 12 CDs in the Bronx)

Citywide Rank (Out of 59 CDs

____23

in New York City)



All Homeless Students, SY 2013-14

Number of Students

1,300

Percent Change from SY 2010-11

49%

Borough Rank (Out of 12 CDs in the Bronx)

Citywide Rank (Out of 59 CDs in New York City)

Homeless Students That Are Doubled Up

Percent of Students

60%

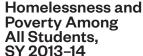
Percent Change from SY 2010-11 130%

Homeless Students in Shelter

Percent of Students

32%

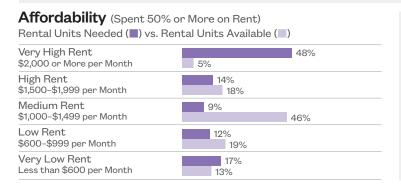
Percent Change from SY 2010-11

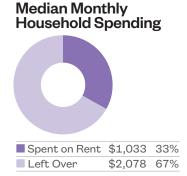




Homeless	8%
Housed, Low Income	65%
Housed, Not Low Income	26%

Stability Indicators





		A STATE OF THE STA	,6
	CD	Borough	NYC
Unemployment	11%	12%	8%
Adults with Less than a			
High School Degree	23%	30%	20%
People Living Below 150% of			
Federal Poverty Level	31%	46%	32%
Food Insecure	18%	22%	17%
Median Household Income	\$47,910	\$33,712	\$52,996
Severely Rent Burdened	31%	35%	29%
Overcrowded	11%	12%	11%

