On the Map: Community Snapshots Family Homelessness in Your Community **Throgs Neck Bronx Community District 10**

Homelessness and Poverty

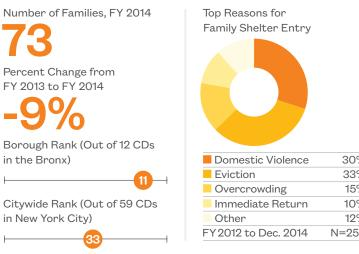
Families Entering Shelter

Percent Change from

FY 2013 to FY 2014

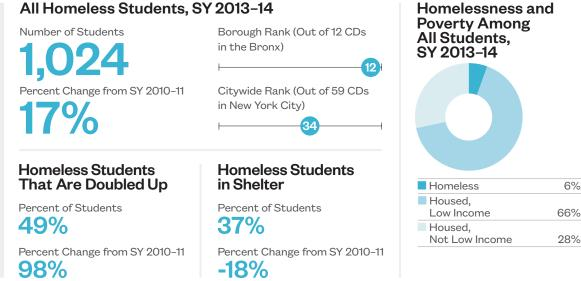
in the Bronx)

in New York City)



Stability Indicators

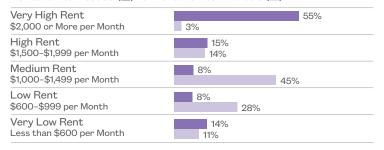


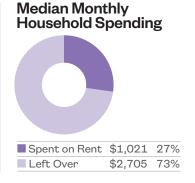


Affordability (Spent 50% or More on Rent) Rental Units Needed (
) vs. Rental Units Available (
)

ICPH Institute for Children, Poverty & Homelessness

www.ICPHusa.org





	CD	Borough	NYC
Unemployment	7 %	12%	8%
Adults with Less than a			
High School Degree	17%	30%	20%
People Living Below 150% of			
Federal Poverty Level	24 %	46%	32%
Food Insecure	15%	22%	17%
Median Household Income	\$54,962	\$33,712	\$52,996
Severely Rent Burdened	21 %	35%	29%
Overcrowded	7%	12%	11%

ICPH is an independent, New York City-based public policy organization that works on the issues of poverty and family homelessness. Visit our website or email info@ICPHusa.org.

Note: Some percentages do not add up to 100% due to rounding. For detailed Sources & Data Notes please go to "On the Map: Community Snapshots, Family Homelessness in Your Community" in the Publications section of our website at www.icphusa.org and download Sources & Data Notes.



May 2016

Jib.