On the Map: Community Snapshots Family Homelessness in Your Community **Mott Haven Bronx Community District 1**

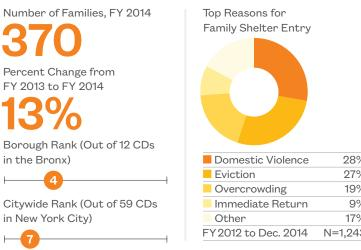
Homelessness and Poverty

Families Entering Shelter

Percent Change from FY 2013 to FY 2014

in the Bronx)

in New York City)

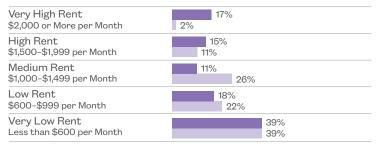


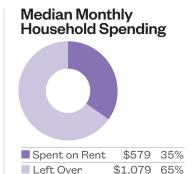
Stability Indicators

Affordability (Spent 50% or More on Rent) Rental Units Needed (
) vs. Rental Units Available (
)

ICPH Institute for Children, Poverty & Homelessness

www.ICPHusa.org

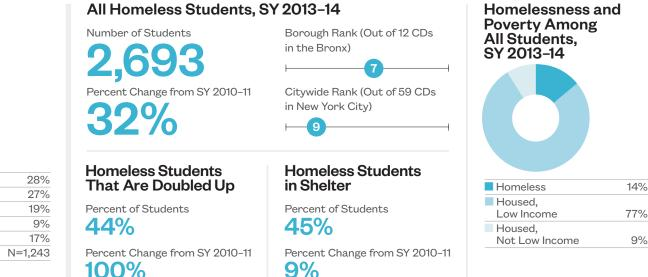




	A.	
CD	Borough	NYC
11%	12%	8%
40 %	30%	20%
62 %	46%	32%
26 %	22%	17%
\$21,116	\$33,712	\$52,996
34%	35%	29%
12 %	12%	11%
	11% 40% 62% 26% \$21,116 34%	11% 12% 40% 30% 62% 46% 26% 22% \$21,116 \$33,712 34% 35%

May 2016

Jib.



ICPH is an independent, New York City-based public policy organization that works on the issues of poverty and family homelessness. Visit our website or email info@ICPHusa.org.

Note: Some percentages do not add up to 100% due to rounding. For detailed Sources & Data Notes please go to "On the Map: Community Snapshots, Family Homelessness in Your Community" in the Publications section of our website at www.icphusa.org and download Sources & Data Notes.