Single Mothers with Young Children Living in Poverty

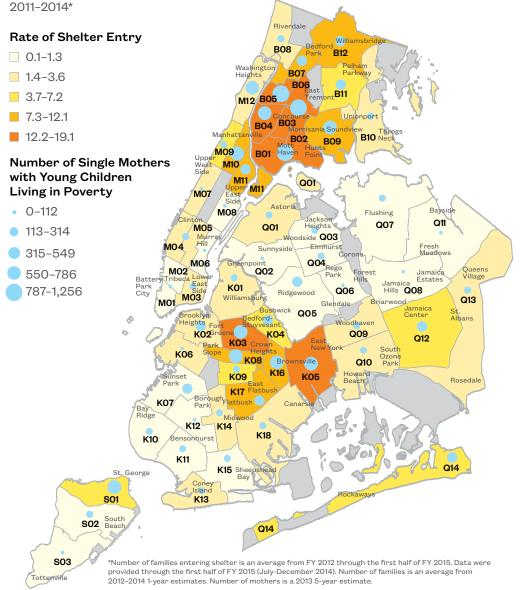
Over 19,000 single mothers with children under five live in poverty in New York City, but by community district, the number ranged from zero on the Upper East Side of Manhattan (M08) to over 1,200 in Mott Haven/Hunts Point (B01/B02).

Seven out of the ten community districts with the largest number of single mothers with children under five living in poverty were also among the top ten community districts for the rate of family shelter entry. These districts included all of the south and central West Bronx, East New York, Brownsville, and Bedford-Stuyvesant (B01/B02, B03/B06, B04, B05, K03, K05, and K16).

Single mothers with children under five living in poverty experience high rates of severe rent burden, often inflexible work schedules in low-wage occupations, and a lack of quality affordable child care. Addressing these issues is key to reducing family homelessness.

Families Entering Shelter and Single Mothers with Young Children Living in Poverty, by Community District

Annual Rate of Families with Children Entering Shelter per 1,000 Families (3.5-year Average) and Single Mothers with Children Under 5 Years Old Earning Below the Federal Poverty Level

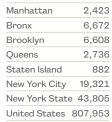


Source: New York City Department of Homeless Services, unpublished data tabulated by the Institute for Children, Poverty, and Homelessness, FY 2012-FY 2015; U.S. Census Bureau, 2009-2013 American Community Survey 5-year Estimates; U.S. Census Bureau, American Community Survey 1-year Estimates; 2012-2014.

Single Mothers with Young Children Living in Poverty, by Community District

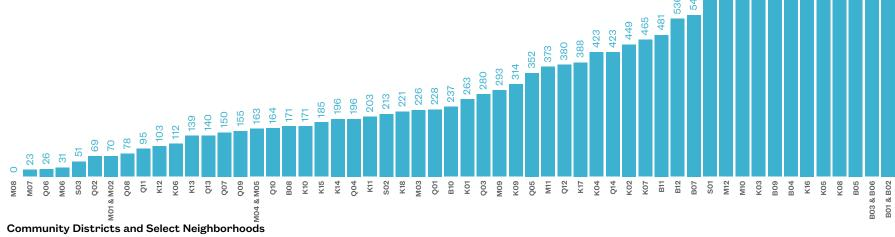
Number of Single Mothers with Children Under Five Years Old Earning Below the Federal Poverty Level

2009-2013 5-year Estimate



Note: Community district maps and tables were created using five-year estimates in order to allow for comparison across multiple geographic levels. Coefficient of variation (CV) for average number of family households is 1.6%-4.5%. CV for mothers is 11%-96%. Districts M03-05, M09-12, B01-04, B06-12, K01-05, K07-11, K14-18, Q01, Q03-05, Q07, Q09, Q10, Q12-14, S01, and SO2 have medium reliability for the number of mothers. Districts M01, M02, M06, M07, K06, K12, K13, O02, O06, O08, Q11, and S03 have low reliability for the number of mothers and should be used with caution.

Source: U.S. Census Bureau, 2013 American Community Survey 5-year Estimates.



Manhattan MO1 & MO2 Tribeca/Greenwich Village	
MO3 Lower East Side	
MO4 & MO5 Chelsea/Clinton/Midtown	
MO6 Murray Hill/Stuyvesant	
MO7 Upper West Side	
MO8 Upper East Side	
MO9 Manhattanville	

and Select Neign
M10 Central Harlem
M11 East Harlem
M12 Washington Heights
Bronx B01 & B02 Mott Haven/Hunts Point
B03 & B06 Morrisania/East Tremont
DO 4

Concourse/Highbridge

University Heights

B05

B 07 Bedford Park	
B08 Riverdale	
B 09 Jnionport/Soundview	
B 10 Throgs Neck	
B 11 Pelham Parkway	
B 12 Williamsbridge	

Brooklyn K01	K08 Crow	
Williamsburg/Greenpoint KO2 Fort Greene/Brooklyn Heights	K09 Crow	
K03	K10 Bay F	
Bedford-Stuyvesant K04	K11 Bens	
Bushwick KO5	K12 Borou	
East New York KO6	K13 Cone	
Park Slope K07	K14 Flatb	
Sunset Park	K15	

KO8	K16
Crown Heights North	Brownsville
KO9	K17
Crown Heights South	East Flatbush
K10	K18
Bay Ridge	Canarsie
K11 Bensonhurst	Queens
K12	Q01
Borough Park	Astoria
K13	Q02
Coney Island	Sunnyside/Woods
K14	Q03
Flatbush/Midwood	Jackson Heights
K15	Q04
Sheepshead Bay	Elmhurst/Corona

ville	Q05 Ridgewood
atbush	Q06 Rego Park/
ie	Q07 Flushing
ns	Q08 Fresh Mea
	Q09 Woodhave
ide/Woodside	Q10 Howard Be
n Heights	Q11 Bayside

Q05	Q12
Ridgewood/Glendale	Jamaica/St. Albans
206	Q13
Rego Park/Forest Hills	Queens Village
Q07	Q14
Tushing	The Rockaways
208 resh Meadows/Briarwood	Staten Island
Q09 Voodhaven	St. George
Q10	SO2
Howard Beach	South Beach
Q11	S03 Tottenville