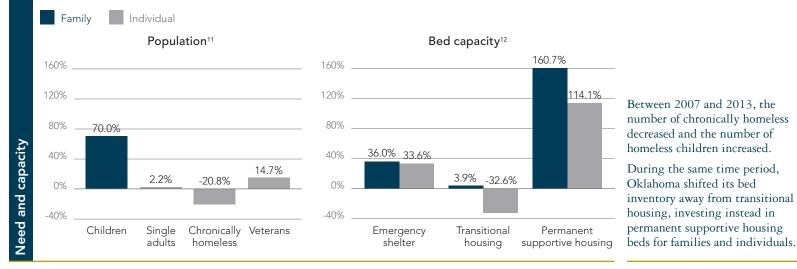
## **Oklahom**a

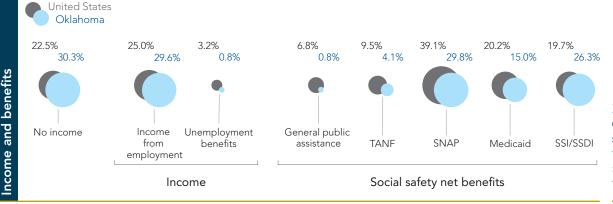
## State Education Ranking: 9 State Policy Ranking: 15

State Ranking Indicators	U.S.	ОК	Rank
Education Indicators			
Percentage of children in Early Head Start and Head Start who are homeless <sup>1</sup>	4.6%	4.7%	32
Homeless children as a percentage of poor children in pre-K <sup>2</sup>	3.9%	8.5%	7
Homeless children as a percentage of extremely poor children in grades K-12 <sup>3</sup>	27.1%	36.0%	11
Number of school-aged children living doubled up for every school-aged child in shelter <sup>4</sup>	4.9	6.3	24
Percentage of unaccompanied homeless FAFSA applicants assisted by a homeless program <sup>5</sup>	47.3%	57.9%	16
Policy Indicators			
Affordable and available rental units per 100 extremely low-income households <sup>6</sup>	31	38	13
Affordable and available rental units per 100 extremely low-income households <sup>6</sup> Minimum wage as a percentage of the wage needed to afford a two-bedroom apartment <sup>7</sup>	38.6%	55.0%	10
	7	2	27
<ul> <li>State policies that reduce homeless families' barriers to accessing child care°</li> <li>State laws that protect survivors of domestic and sexual violence from housing discrimination'</li> <li>State policies that reduce homeless families' risk for food insecurity<sup>10</sup></li> </ul>	16	3	23
5 State policies that reduce homeless families' risk for food insecurity <sup>10</sup>	3	1.6	25

## Change in Population and Bed Capacity from 2007 to 2013 (by target population)

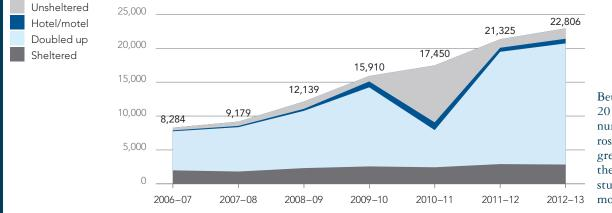


Sources of Income and Benefits for Adults Exiting Homelessness Programs in 2011<sup>13</sup>



In 2011, nearly one in three (30.3%) adults exited programs serving homeless households without any income or social safety net benefits, and only 29.6% were employed.

## Number of Homeless Students (by living arrangement and school year)<sup>14</sup>



Between the 2006–07 and 2012–13 school years, the number of homeless students rose 175.3%, with the greatest change observed in the number of homeless students living in hotels or motels (up 410.4%).

At no. 9, Oklahoma ranked high on the State Education Ranking, especially on the indicator measuring homeless children as a percentage of poor children in pre-K.

At no. 15, Oklahoma ranked slightly lower on the State Policy Ranking. The state's highest ranks came on the two affordable housing indicators.

State Dashboards 58

Students